

# LAST REMAINING AVAILABLE SPACE

5,262 SF

Fully Built Restaurant (former Specialty's Café)

#### SEAN O'CARROLL

socarroll@theeconiccompany.com (408) 863-1447

CA RE License #01058587

#### MATT SWEENEY

msweeney@theeconiccompany.com (408) 863-1444

CA RÉ License #01746896

#### RON CRUZ

rcruz@theeconiccompany.com (408) 400-7003 CA RE License #02018499

ESSEX
PROPERTY TRUST, INC.



# PROJECT SUMMARY

- Located in Sunnyvale, CA, in the heart of Silicon Valley, within the newly completed Tasman Crossing neighborhood
- Underserved retail market surrounded by millions of square feet of office, industrial, R&D parks, and extensive new housing
- Mixed-use development with 284 high end rental units; retail is a grocery anchored shopping center with a total of  $\pm 46,000$  sf of retail space
- · Surface parking lot serving the retail component, with additional garage parking
- Monument signage along Tasman Blvd & Fair Oaks Blvd
- Minutes from future Related Santa Clara development and 49ers Stadium development
- Just over a mile from Moffett Towers, Jay Paul's 52 Acre, 1.8 Million Square Foot Class A office project

#### **TRAFFICECOUNTS**

- Hwy 101 193,100 ADT
- Hwy 237 105,300 ADT
- N Fair Oaks Ave 21,003 ADT

#### MERCHANDIZING MIX

Anchored by a high volume Grocery Outlet Market. Additional opportunities for a wide range of tenants including financial, quick serve restaurants, bakery/cafe, and retail shops.

# DRIVE TIME DEMOGRAPHIC SUMMARY

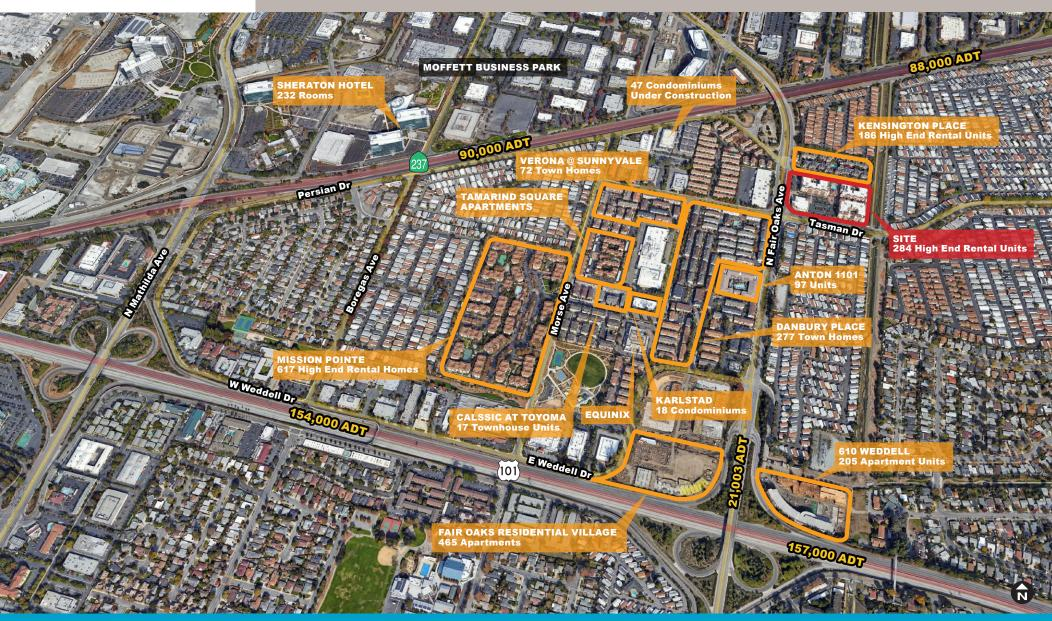
	5 Minutes	10 Minutes	15 Minutes
Total Population	28,516	186,271	566,219
Daytime Population	13,947	172,037	462,179
Avg. HH Income	\$183,733	\$209,758	\$219,244

#### RADIUS DEMOGRAPHIC SUMMAR

	l Mile	3 Mile	5 Mile
Total Population	26,564	120,783	357,000
Daytime Population	10,777	112,849	279,807
Avg. HH Income	\$182,457	\$203,689	\$217,021



Housing Aerial



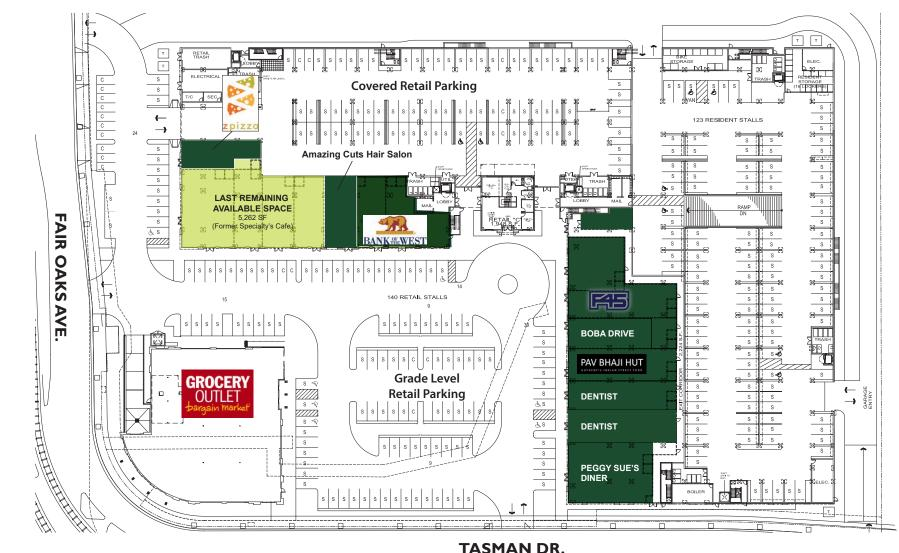


# TRADE AERIAL





# SITE PLAN



**TASMAN DR.** 




FORMER SPECIALTY'S

CAFÉ
5,262 SF





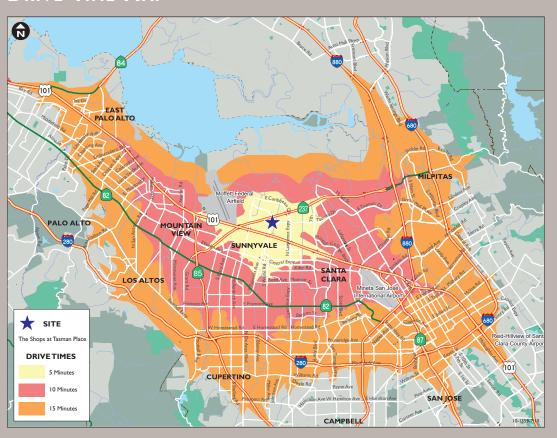




# DRIVE TIME DEMOGRAPHIC REPORT

Demographics (2023)	5 Mins	7 Mins	10 Mins
2028 Total Population Estimated	30,009	62,570	209,175
2023 Total Population	29,434	59,147	195,743
Total Daytime Population	13,947	55,623	172,045
Median Age	39.8	37.4	37.0
Total Households	10,904	21,296	73,622
Owner Occupied Housing Units	5,827	10,407	30,425
Total % Owner Occupied Housing Units	52.0	46.2	39.4
Average Household Income	183,733	200,288	209,762
Median Household Income	142,161	159,740	166,576
Per Capita Income %	70,015	76,574	82,425
Any College	16,708	33,957	118,275
Any College %	78.3	80	84.3
White Collar Occupations %	75	76.8	81.8
Blue Collar Occupations %	13.3	11.9	8.9
Average Household Size	2.62	2.62	2.52

# DRIVE TIME MAP





#### FOR MORE INFORMATION, CONTACT:

# SEAN O'CARROLL

socarroll@theeconiccompany.com (408) 863-1447

CA RÉ License #01058587

#### **MATT SWEENEY**

msweeney@theeconiccompany.com (408) 863-1444
CA RE License #01746896

#### RON CRUZ

rcruz@theeconiccompany.com (408) 400-7003 CA RE License #02018499



